International Student Arrival Guide





Contents

Checklist
Before you arrive
Get your visa
Health and wellbeing
Find your accommodation
Arrange your travel
Complete your registration
Get ready to travel
In your first few days
Arrival
Immigration
Get settled in
In your first week
Finance
Get started at the University
Practicalities
Help and support
Мар



Welcome

We are delighted that you have chosen to study at Edinburgh Napier University.

Studying abroad is exciting but it can also be daunting so we have prepared this guide with your needs in mind, answering practical questions about living and studying at Edinburgh Napier.

The Visa and International Support team is here to support your transition to Edinburgh and the University and to provide you with guidance and support during your studies here. Our trained immigration advisors are here to help you with your visa and immigration questions.

If you have any questions, please don't hesitate to contact us. If you would prefer to speak to us face to face when you arrive, email to make an appointment – you can find details on our website below.

We wish you a safe journey and we look forward to meeting you soon.

Visa and International Support team www.napier.ac.uk/visas-immigration internationalsupport@napier.ac.uk +44 (0)131 455 2272



Checklist

Before you arrive

1) Finalise your offer

Satisfy the conditions of your offer

Accept your offer

Pay your £5000 tuition fee deposit

Receive your Confirmation of Acceptance of Studies (CAS) (if required)

2) Get your visa

Make sure you have a valid passport

- Apply for your visa
-] Have medical examinations and vaccinations (if required)

Check if you are required to show a tuberculosis screening certificate

Check if you are required to pay the immigration health surcharge when applying for student visa

If you have applied for a Student visa, do not travel to the UK until your student visa has been approved

3) Find accommodation

Search and apply for accommodation as soon as possible (University or private)

Pay your accommodation deposit

4) Arrange your travel

Arrange travel insurance

Book your flights/travel

5) Complete your registration

Read the preparation emails you receive from Edinburgh Napier University, this will start from 3 July 2023. Make sure to check junk mail folders

Complete your online registration

Enrol for the Password Manager Service

Complete the Introduction to Computing and Library Services

Check the start date and induction schedule for your course and the online International Pre-Arrival events schedule

6) Get ready to travel

Buy currency

- Pack your suitcase
- Pack your essential documents in your hand luggage
- Pack prescription medication
- Provide journey and contact details before you travel to the UK (if required)

In your first few days

1) Arrival

- Plan your journey for when you arrive in Edinburgh
 - Collect your accommodation keys
-] Tell your family/friends you have arrived safely
- Find out how to get around the city
- Get your passport stamped when you arrive in the UK (if applicable)

2) Immigration

Collect your Biometric Residence Permit (BRP) (if required)

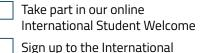
In your first week

Find out about student support 1) Finance in the University Arrange payment of your tuition fees 3) Practicalities Pay for your University Find out about emergency services accommodation fees Register for healthcare Open a bank account Arrange contents insurance 2) Get started at the University Get a TV licence (if applicable) Take part in Welcome Week Buy a local mobile/UK SIM card Attend your school Find out about food shops academic induction

Email induction@napier.ac.uk with your stamped Entry Clearance and BRP card (if required)

If you are a Visit visa holder, please email a copy of your flight ticket or boarding pass. If you have an electronic Student visa, please provide a share code and a copy of your boarding pass or flight ticket

3) Get settled in



- Sign up to the Internationa Friendship Club
- Get familiar with the transport system to get to Campus

Before you arrive

Get your visa

Visit our visas and immigration website for more information.

www.napier.ac.uk/visas-immigration

Find out if you need a visa

A visa (or entry clearance) gives you permission to enter the United Kingdom (UK).

To check if you need a UK visa, visit the government website.

www.gov.uk/check-uk-visa

Different visa types

Depending on the length of your course and plans for your stay, you may need to apply for the Student Route Visa, or a Standard Visitor visa depending on duration of course. Find out about your options on our website. www.napier.ac.uk/visas-immigration

Apply for your visa

Visit the visas and immigration section on our website for information and guidance on applying for your visa. Our dedicated Visa and International Support team are on hand to help you through the process.

Local representatives

Contact one of our local representatives who can help you through the visa application process. A full list of contacts is available on our website. www.napier.ac.uk/local-representatives

Check your visa details

When you receive your visa and Entry Clearance (if applicable), check all the details are correct. This information will be printed on your Biometric Residence Permit (BRP). Check the following details:

- Name
- Date of birth
- Sex
- Working conditions
- That you hold a Student Route visa
- Sponsor licence number: Edinburgh Napier University is MK65M10G8
- Start and end dates

Visa and International Support team

www.napier.ac.uk/visas-immigration

- internationalsupport@napier.ac.uk
- +44 (0) 131 455 2272

If you spot any errors, get in touch with the Visa and International Support team by emailing **visacompliance@napier.ac.uk**

Previous visas

We advise you not to enter the United Kingdom (UK) with a Tier 4/Student Route Visa associated with a course you have already completed, even if the visa is still valid. You may be refused entry to the UK, if the Border Force Officer is not satisfied that you have met the immigration rules for entry as a Tier 4/Student Route student. For further advice, please contact the Visa and International Support team.

Entry Clearance

To study a course of six months or more, you will receive a temporary travel visa (Entry Clearance vignette) in your passport. This visa is valid for 90 days, until you collect your Biometric Residence Permit (BRP). See page 12 for more information.

Health and wellbeing

Vaccines

We advise that you be immunised against meningitis (MenACWY vaccine) before beginning your studies. The vaccine is available in the UK to new university entrants up to 25 years of age. Register with a doctor when you arrive and request the vaccination, if you have not done so before you arrive.

We also advise that you are vaccinated for Measles, Mumps and Rubella (MMR).

Find out more about student health and wellbeing on myNapier.

We would also advise having updated COVID-19 vaccinations.

my.napier.ac.uk/wellbeing-supportand-inclusion

Medical check

If you are coming to the UK for more than six months and are a resident in a listed country, you will need a medical certificate from an approved clinic confirming that you are clear of tuberculosis (TB). Visit the UK Government website to find out if you need a medical check. Be sure to carry your medical certificate in your hand luggage when you travel to the UK.

www.gov.uk/tb-test-visa

Immigration health surcharge

Applications for visas that are more than six months long include an 'immigration health surcharge', which allows you to access most free health services under the National Health Service (NHS) in the UK. The surcharge is £470 per year of visa granted, not the duration of your course. The Student Route visa application forms will calculate the amount you need to pay and will request payment before you can complete the application. You can use the immigration health surcharge tool on the UK government website to check how much you will have to pay before you start the application process. The UK Government has also confirmed that, from 1 January 2021, new EU/EEA students coming to the UK on the Student Route will be required to pay the immigration health surcharge.

www.gov.uk/healthcare-immigrationapplication

See page 12 for more about your Biometric Residence Permit (BRP).



Find your accommodation

Edinburgh has a whole host of different accommodation options available to you. There's plenty to think about and it's important you plan ahead, particularly as this may be the first time you've lived away from your family.

University accommodation

The University has 1500 quiet, safe and comfortable rooms over three sites in and around the city centre and many include private bathrooms.

All three locations have 24-hour security, staff available during office hours and a student 'Resident Assistant' who lives onsite. Each location offers central laundry facilities and a TV license at an additional cost.

Rent costs start from £116.69 per week. Visit our website for further information about pricing.

Apply

You can apply for student accommodation online as soon as you have an unconditional offer of study, and have accepted it.

www.napier.ac.uk/accommodation

Pay your accommodation deposit

You will be asked to make a £500 advance rent payment when you submit your application form.

Private accommodation

Many students choose to live in privately rented accommodation. There is a lot to choose from in Edinburgh, but demand is high too. Our Accommodation team can help you begin your search and make sure you have all the information you need.

www.napier.ac.uk/study-with-us/ accommodation/private-accommodation

Always check that your private landlord is registered with the local council before signing a letting agreement.

landlordregistrationscotland.gov.uk

We expect all students to live within a commutable distance from their campus. When you arrive to the UK, please update your address as quickly as possible.

Student Accommodation Office

www.napier.ac.uk/accommodation

- accommodation@napier.ac.uk
- **()** +44 (0)131 455 3482



Arrange your travel

Arrange travel insurance

Before you travel, you should purchase travel insurance to cover your journey to the UK. Most travel insurance will cover any problems such as delays, emergency medical treatment and lost or stolen luggage.

Money Saving Expert is a good resource to get you started.

moneysavingexpert.com

Book your flights or travel

Once you have arranged your fees, visa and accommodation, you will be ready to book your travel to the UK.

Try to arrive before Monday 4 September 2023 so that you can take part in the Welcome Week activities and academic induction.

Last date for arrival

The last date for arrival is Friday 22 September 2023. For information on travelling to Edinburgh, visit our 'Getting here' website.

www.napier.ac.uk/getting-here

Arriving via the Republic of Ireland

If you travel to the UK via the Republic of Ireland, you must be aware that there is no immigration control on arrival in the UK, which can cause a problem if you are on a short course and did not apply for a visa before travelling. Find out more on our website. www.napier.ac.uk/study-with-us/ international-students/visas-andimmigration/new-students/enteringthe-uk

Earliest arrival

You will have a 'valid from' date on your visa and you cannot activate your visa before this date. Your Entry Clearance will be stamped on arrival to the United Kingdom (depending on your nationality). Please also retain your boarding pass if you do not receive an Entry Clearance stamp.

Find out what to pack on page 10.

For transport from the airport, see page 11.



Complete your registration

Once you have accepted an unconditional offer, you will receive a series of emails from the University giving you access to information technology (IT) services and online registration.

Step 1

You will receive a welcome email with details on your induction session. This is your first appointment with your school and explains when and where you need to be on your first day.

A second email will give you more information on the registration process. This email will be sent from 3 July 2023.

Step 2

Create your Edinburgh Napier password by following the link in the third email. This will enable your access to all IT services.

Step 3

The final registration email will give you access to complete the final steps of your registration.

- Complete your online registration
- Enrol for the Password Manager Service
- Complete the Introduction to
 Computing and Library Services.


What happens next?

The online registration task will advise if you need to upload a copy of your visa and/ or contact our Finance team to set up your payment plan. If you are due to enter the UK on a visa, your registration will be complete once the Visa and International Support team obtain a copy of this. You will then get full access to module information online (via Moodle) when you have completed the checks. You will also get access to your student email account.

Visit our registration FAQs for more guidance

my.napier.ac.uk/new-students/FAQ/ pages/FAQ.aspx

induction@napier.ac.uk



Get ready to travel

Currency

The currency in the UK is the pound sterling (GBP).

Pack your suitcase

Deciding what to bring with you can be a difficult decision. We suggest:

- Light clothing that you can layer
- Some warmer clothing, for example jumpers
- A warm coat and a lighter coat
- Boots and shoes for wet weather
- Home comforts or mementos
- Prescription medication
- Adapters for electrical items

You do not need to buy everything you need before you leave for the UK, you can buy many essentials once you arrive from local shops. Remember to budget for these items:

- Stationery
- Household items, for example bedding, plates and cutlery
- Additional clothing
- Food

Visit our section on shopping on page 14.

Pack your essential documents

You should carry all your important documents with you in your hand luggage. You will need to bring the following:

- Your passport
- Visa/UK immigration permission
- Small amount of money
- Offer from Edinburgh
 Napier University
- Confirmation of Acceptance for Studies
 (CAS) number (if applicable)
- Documents used to support your offer as mentioned in your CAS
- Proof of fees paid (if paid in advance)
- Sponsorship letter (if applicable)
- Evidence of finances (for example bank statements)
- Proof of your UK address
- Your medical/tuberculosis certificate (if applicable)

These documents should be easy to access in case you are asked to show them to a Border Force Officer at passport control. Check with your airline before departure about the size and weight of your hand luggage and what items you can/cannot pack.

Scottish weather!

The climate in Edinburgh is mild. We don't experience extremes in temperature throughout the year. In the summer months (June to August), the average temperature is 15 degrees Celsius (59 Fahrenheit). In winter (December to February) the average temperature is around 4 degrees Celsius (39 Fahrenheit). Factor this in to your packing.

Electrical items

The electrical voltage in the UK is 240volts/50 Hertz. If you are planning to bring electrical items from your home country, you need to make sure you will be able to use them safely on that voltage or use an adapter.

In your first few days

Arrival

Arrive at Edinburgh International Airport

Edinburgh International Airport is open seven days a week and receives regular flights from international destinations and other UK airports.

It is about 12 kilometres from the city centre and the 30-minute journey can be easily made using the frequent airport bus or tram services, or by taxi. You'll find lots more information on the airport website.

edinburghairport.com/transport-links

Get your passport stamped

Before leaving immigration control, check that the Border Force Officer has put a date stamp in your passport (if you had an entry clearance).

If you do not receive a date stamp, please keep evidence of your travel (flight ticket or boarding pass).

Arrive by bus or rail

The rail and bus stations are located in the city centre. You can easily get to your accommodation from these by bus, tram or taxi.

Accommodation

The Student Accommodation team are looking forward to welcoming you at your hall of residence, if staying at University accommodation.

Tell your family/friends you have arrived

Your family and friends will want to know that you have arrived safe and well. Call them as soon as you can! There are public payphones located in the arrivals hall at Edinburgh Airport.

Find out how to get around the city

Edinburgh is a compact city and getting around is easy. All our campuses and student accommodation are well connected by public transport or you may find that you prefer to walk or cycle.

Student Accommodation Office

www.napier.ac.uk/accommodation

- accommodation@napier.ac.uk
- +44 (0)131 455 3482

Bus

Lothian Buses provide an excellent bus service and serve all our campuses and accommodation. If you plan to use buses regularly, we recommend you get the student Ridacard (weekly, monthly or yearly). It will give you access to all regular buses, Airlink to the airport, night buses and all trams.

lothianbuses.co.uk

Trams

Edinburgh Trams run frequently between the city centre and the airport, and past our Sighthill campus. The trams work in partnership with Lothian Buses so your ticket will serve both trams and Lothian Buses.

edinburghtrams.com

Trains

The main train stations are Edinburgh Waverley and Haymarket. From these, you can travel across the rest of the UK and on to Europe.

networkrail.co.uk

Walking and cycling

Edinburgh has an extensive network of walking and cycle paths. All three campuses are easily accessible from them. Walking or cycling is a very affordable and environmentally friendly way to travel around the city. The University has secure cycle lockers on all campuses that you can access with your student card.

edinburgh.gov.uk/info/20087/cycling_ and_walking

Driving

If you choose to drive in the UK, you must hold a valid licence. If you hold a licence in your home country, you can check online if it is accepted here.

www.gov.uk/driving-nongb-licence

Any car you drive must be properly registered, taxed and insured. There are also strict laws against drinking alcohol and driving, speeding and not wearing a seatbelt.

www.gov.uk/browse/driving


Taxis

Taxis are a more expensive way to travel, but they can be useful for short journeys or travelling late at night. Ask the driver for an estimate of the cost before you get in a taxi and always check that it has an official licence plate.

Take a look at our map on page 16.



UK arrivals



Immigration

Collect your Biometric Residence Permit (BRP)

If you make your visa application overseas, you will receive a 90-day entry clearance visa in your passport.

When you receive your student visa application decision, there will be further information contained in the letter advising you where you need to collect your BRP on your arrival to the UK. Your BRP will show the full duration of your studies.

Get settled in

International Student Pre-Arrival

Visa and International Support are hosting events for all new international students. Here you will have the opportunity to learn more about Edinburgh Napier University, meet fellow international students and take the first steps to embracing your university experience in Edinburgh. Our team will also explain the registration process and Student Route visa. These events will run online – please feel free to join all sessions and use the chat function to not only ask questions but also, chat to your fellow students.

Thursday 10 August 2 - 3pm UK time

Thursday 24 August 2 - 3pm UK time

Welcome Event (this event will run after you have arrived in Edinburgh and have registered with the university)

Thursday 28 September 2 - 3pm UK time

Information on timing and how to access these online events will be provided closer to the time.

The International Friendship Club

Whether you are new, home or international, undergraduate or postgraduate, through the International Friendship Club you can meet and interact with people from all over the world.

The club also runs regular activities designed to create new friendships, experience the best of Scotland and beyond, and to make every students' time in Edinburgh an unforgettable one. You can sign up before you come to Edinburgh or once you arrive.

my.napier.ac.uk/international-students/ friendship-club

In your first week

Finance

Arrange payment of your tuition fees

You can pay your tuition fees in full or in two, three or six instalments. If your fees are being paid by a sponsor, you will be asked to provide evidence at registration.

www.napier.ac.uk/internationalfees

Pay for your University accommodation fees

You will be asked to pay a £500 advance rent payment if you are staying in University accommodation.

You should set up a payment plan for your rent payments within five days of receiving your reservation email. Pay in full to receive a 2% discount, or set up monthly card payments. Please note: this discount excludes first trimester students.

www.napier.ac.uk/study-with-us/ accommodation/accommodation-faqs

Open a bank account

If you are studying for more than one semester, you can open a bank account. For shorter visits, you will need to find a bank that will accept you.

Money Saving Expert is a good resource to help compare the different types of account available to you as a student.

moneysavingexpert.com

Learn about the different banks and accounts and decide which suits you best.

Staff in the local banks can also help find the right account for you.

How to open an account

Bring with you:

- Your passport
- A letter from the University confirming your student status and showing your address. To get your letter ask at an iPoint on your campus or email iPoint@napier.ac.uk

Get started at the University

Get your student identity card

Your student identity (ID) card provides photographic proof of your identity as a current registered student at Edinburgh Napier University. It includes your student number, your photo and the end date of your course.

As part of the online registration process, you will be asked to upload a photo of yourself. Once you are fully registered, your ID card will be posted to your term-time address so make sure you update your address when you arrive.

Attend your school academic induction

This is your first appointment with your school and explains when and where you need to be on your first day. You will meet your programme leader and fellow students. You will get the timetable for your classes at your induction.

Attend Welcome Week events

This will be an opportunity to welcome those of you who are new to our community and to get involved in new activities. We'll help you find all the services and information you need to succeed, from student wellbeing and inclusion, to careers and academic skills.

Welcome Week will just be the start of a programme of engaging activities we are planning. We have a dedicated team looking at a range of on-campus and virtual events to make sure you enjoy the great student experience that you would expect – both academic and social – and that we are committed to delivering.

napierstudents.com

Find out about student support in the University

We are here to support you throughout your studies. Visit our help and support section on page 15 to find out who to contact if you need to.



Practicalities

Register for healthcare

All students on full-time courses in Scotland are eligible for National Health Service (NHS) treatment.

Register with a doctor soon after your arrival in case you need medical advice or treatment whilst you are here. You can find your nearest doctor or GP (General Practitioner) on the NHS website. Remember to ask about your meningitis vaccine if you haven't already had it before travelling (see page 7).

nhsinform.scot

How to register

Bring with you:

- Your student ID card
- Proof of identity (passport)
- Proof of address
- Your visa (if applicable)

Arrange contents insurance

If you are staying in University accommodation, you will have contents insurance included. If you are staying in private accommodation, you will have to arrange this yourself.

Price comparison websites, such as **moneysupermarket.com** or **comparethemarket.com**, will help you find the best package for you.

Get a TV licence

You need a television (TV) licence to watch or record live TV programmes on any

Find out about emergency services

Call 999 in an emergency.

You will be connected to the police, ambulance, fire and coastguard services. Call this number if there is a danger to your own or others' lives or if there is a crime being committed.

Dial 111 if you have an urgent medical problem and you're not sure what to do.

For non-emergency minor crimes, you can call 101 to receive help.

channel, as well as to download or watch BBC programmes on the BBC iPlayer. This also applies if you live in University accommodation.

You do not need a TV licence if you do not watch or record live television but you still need to let the TV Licensing office know.

For cost information and payment details, please visit the TV Licensing website. tvlicensing.co.uk/studentinfo

Arrange council tax exemption

Council tax is set by local councils to pay for local services. As a full-time student, you will most likely be exempt but you will need to confirm your details with the council. Visit myNapier for more information. **my.napier.ac.uk/life-on-campus/ipointand-reception**



Buy a local mobile phone

Contract	A fixed monthly cost to include phone calls, texts and internet access. Contracts usually last between 12-24 months.
Pay-as- you-go	Pre-pay for phone calls and texts by buying credit There is no contract so it can be a better option if you will be in the UK for less than a year.

If you decide to have a UK mobile phone, there are many popular companies to choose from. We recommend that you do some research to find the best provider for you. Price comparison websites, such as **moneysupermarket.com** or **comparethemarket.com**, or phone shops on the high street, can help you find the best deal.

Find out about food shops

You can buy food from supermarkets and local shops. The main supermarkets in the UK include Tesco, ASDA, Sainsbury's, Morrisons, Lidl and Aldi. You can check products and prices on their websites.

There are many smaller shops that sell food from the local area or from around the world. You may be able to find foods and produce from your country or that you are familiar with.

Help and support

We are here to support you to achieve your goals

Academic Skills

academicskills@napier.ac.uk my.napier.ac.uk/your-studies/improveyour-academic-and-study-skills

Accommodation

accommodation@napier.ac.uk
 +44 (0)131 455 3482
 www.napier.ac.uk/accommodation

Counselling and Mental Wellbeing

- counselling@napier.ac.uk
- mentalhealthadviser@napier.ac.uk
- **C** +44 (0)131 455 2459

my.napier.ac.uk/wellbeing-support-andinclusion/counselling-and-mentalwellbeing

Disability Inclusion

S disabilityinclusion@napier.ac.uk

my.napier.ac.uk/wellbeing-support-andinclusion/disability-inclusion

Student Futures

myfuture@napier.ac.uk
my.napier.ac.uk/new-students/supportand-advice

Edinburgh Napier Students' Association (ENSA)

Services, sports and societies, volunteering and advice for students. **napierstudents.com**

International team

Your local country experts are here to help you prepare to study at Edinburgh Napier.

www.napier.ac.uk/study-with-us/ international-students

iPoints

Your first point of contact for information, advice and support on our campuses.

- iPoint@napier.ac.uk
- **C** +44 (0)131 455 2929

my.napier.ac.uk/life-on-campus/ipointand-reception

Visa and International Support

Provide specialist immigration advice, welcome and orientation support specific to your needs. Here to ensure you have a smooth transition into Edinburgh Napier and continued support throughout your studies.

www.napier.ac.uk/visas-immigration

internationalsupport@napier.ac.uk
 +44 (0)131 455 2272





Getting around our campuses and city



Bus services will take you between our campuses and all across the city for a flat fare. Full time students are eligible for a Student Ridacard, making travel even cheaper. **Iothianbuses.com**



There is an extensive network of cycle paths to our campuses and each campus offers secure bicycle storage. edinburgh.gov.uk/cycling-walking



The tram is a great way to get across the city and runs through the centre of town, past our Sighthill campus and out to the airport. You can use your Student Ridacard, too. edinburghtrams.com



The **airport** is situated west of the city centre and offers flights to more than 150 destinations across four continents. **edinburghairport.com**



Waverley and Haymarket train stations offer access to the whole of the UK and on to Europe. networkrail.co.uk

